















(1) Talladega College













# INTERESTING FACTS ABOUT HBCUs



March 9, 2018- Dr. Valmadge T. Towner



✓ Concordia College in Selma, Alabama recently announced that it will close Spring.

It opened in 1922.

✓ The number of HBCUs in the country will be 100 that are accredited.

✓ At least 17 HBCUs are known to have closed over the last century.

✓ At least 7 HBCUs have closed since 1989.

✓ The last school to close before Concordia was St. Paul's College in 2013. ✓ Many HBCUs' enrollment and graduation rates have declined by 40 plus percent for enrollment and graduation rates drop to as low as 10 percent. ✓ Cheyney University, founded in 1837, is regarded as the oldest HBCU in the nation. It was one day away from closing in November due to accreditation issues. ✓ Paine College in Georgia is in a death match as we speak due to SACSCOC issues. ✓ Marvin Brown College lost its accreditation in 2003 but barely remains open with 55 students. ✓ It is predicted by 2035 the number of HBCUs will be down to 35 and only 15 of those will be thriving.

✓ Stalwalts like Spelman College, Morehouse College, Clark Atlanta University, Howard University and others will be ok.

✓ CCC will only become a "destination HBCU"
when it has consistent enrollment growth, high
graduation rates, high retention rates and
increasing alumni giving rates.

✓ Some of the earliest HBCUs to open were Shaw University in Raleigh in 1865 (South) and the African Institute (Cheyney University) in 1837 (North). Also, in 1854 Ashmun Institute (Lincoln University) opened in 1854.

✓ Today 300K students attend HBCUs in 19 states plus the District of Columbia and US Virgin Islands.

√ 70% of all black doctors and dentists attended an HBCU.




✓ 50% of all black engineers and public school teachers attended and HBCU.




✓ 80% of black judges attended an HBCU.



✓ 50% of black lawyers and black professors at PWIs attended an HBCU.




√ 40% of black members of congress attended black colleges.



## COAHOMA COMMUNITY COLLLEGE

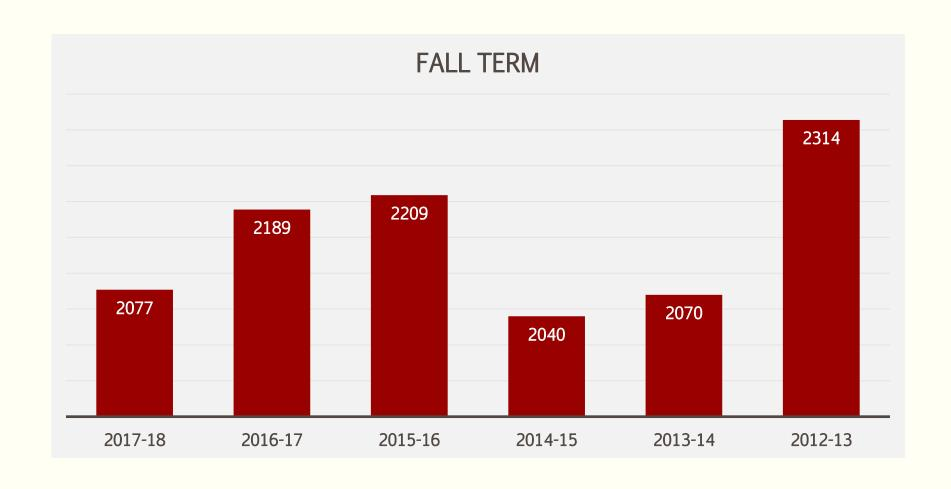
ENROLLMENT UPDATES



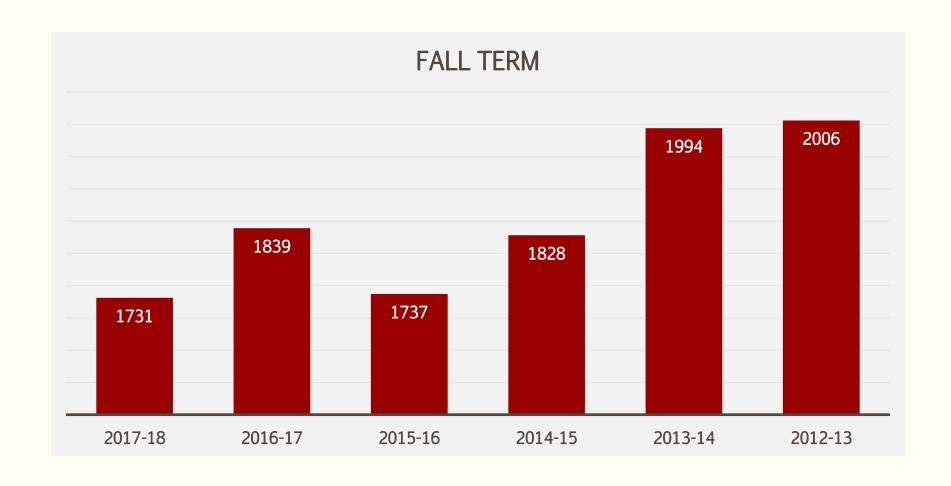
#### COAHOMA COMMUNITY COLLEGE ENROLLMENT HISTORY – SIX YEARS

YEARS	FALL TERM	SPRING TERM
2017-18	2077	1731
2016-17	2189	1839
2015-16	2209	1737
2014-15	2040	1828
2013-14	2070	1994
2012-13	2314	2006

#### FALL ENROLLMENT – SIX YEARS



#### SPRING ENROLLMENT – SIX YEARS



#### DORM CAPACITY BY COMMUNITY COLLEGE

COMMUNITY COLLEGE	DORM CAPACITY
COAHOMA	348
COPIAH	593
EAST CENTRAL	696
EAST MISSISSIPPI	789
HINDS	1738
HOLMES	566
ITAWAMBA	998
JONES	864
MERIDIAN	488
MISSISSIPPI DELTA	484
MISSISSIPPI GULF	862
NORTHEAST	826
NORTHWEST	1069
PEARL RIVER	806
SOUTHERN	536



### Spring Enrollment Preliminary Headcount & SSCH by College

	PRELIMINARY HEADCOUNT ENROLLMENT				PRELIMINARY HEADCOUNT ENROLLMENT			
Academic Year	2016-2017				2017-2018			
	Spring 2017		Covince to Covince	On six sets On six se	Spring 2018		Caring to Caring	Carianta Carian
College	10th Day	SSCH	Spring to Spring Headcount	Spring to Spring SSCH	10th Day	SSCH	Spring to Spring Headcount	Spring to Spring SSCH
Coahoma	1,839	24,982	11.8%	10.9%	1,731	22,339	-5.9%	-10.6%
Copiah-Lincoln	2,745	35,105	-3.3%	-1.7%	2,617	33,046	-4.7%	-5.9%
East Central	2,062	28,667	-8.1%	-7.4%	2,275	30,523	10.3%	6.5%
East Missis IDI	3,865	48,789	-0.7%	-1.2%	3,641	44,783	-5.8%	-8.2%
Hinds	10,211	124,992	-0.3%	-0.9%	10,924	124,510	7.0%	-0.4%
Holmes	5,427	66,376	-1.3%	0.3%	5,394	63,837	-0.6%	-3.8%
Itawamba	5,025	63,733	-5.2%	-3.2%	4,799	60,878	-4.5%	-4.5%
Jones	4,043	56,238	-2.5%	-1.7%	3,960	53,359	-2.1%	-5.1%
Meridian	3,172	38,419	4.2%	1.7%	2,934	35,713	-7.5%	-7.0%
Mississippi Delta	2,211	29,293	-3.4%	-0.5%	2,100	27,594	-5.0%	-5.8%
Mississippi Gulf Coast	8,513	109,521	0.2%	-1.5%	8,290	104,438	-2.6%	-4.6%
Northeast Mississippi	3,364	43,212	2.0%	0.5%	3,300	41,979	-1.9%	-2.9%
Northwest Mississippi	7,234	85,701	3.0%	1.2%	7,077	81,401	-2.2%	-5.0%
Pearl River	4,161	52,407	1.3%	2.4%	4,298	54,198	3.3%	3.4%
Southwest Mississippi	1,743	23,709	1.5%	1.3%	1,755	23,339	0.7%	-1.6%
System Totals	65,615	831,144	-0.3%	-0.4%	65,095	801,937	-0.8%	-3.5%